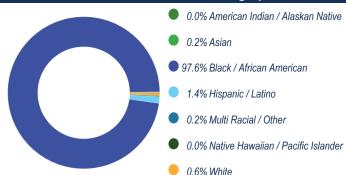


PEOPLE FOR PEOPLE **CHARTER SCHOOL**

2021-22 SCHOOL PROGRESS REPORT ON **EDUCATION AND EQUITY**

School Code | 3335 Sector | Charter Network | Charters Principal Name | Corey Dwyer Address I 800 N Broad St Phone | 215-763-7060 Website | pfpcs.org Report Type | K-8 School Grades in Report | K-8 Admissions Category | Citywide Turnaround Model I N/A Receives HS Report | No Oct 1 Enrollment | 496

Student Enrollment and Demographics



575

Total Number of Students Served for 10+ Davs Over the Year

0.0%

24.4%

% Students with IEPs

% English Learners

100.0%

% Economically Disadvantaged

Student Attendance

21.2%

of Instructional Days

% Students Attending at Least 95%

41.9%

% Students Attending at Least 90% of Instructional Days

Level 5

Score Level

Performance

At or Above Target in 0 out of 6 Eligible Metrics 0.0 %

Improvement

Insufficient Data for Score

Goal Performance (All Students)

GOAL 1 | PSSA ELA % of Students Proficient or Advanced (Grades 3-8)

Score: 11.3 %

-31.2 pts from 2021-2022 target

NOT MEETING

no data prior year

GOAL 2 | PSSA ELA % of Students Proficient or Advanced (Grade 3)

Score: 5.1 %

-34.2 pts from 2021-2022 target

NOT MEETING

no data prior year

GOAL 3 | PSSA Math % of Students Proficient or Advanced (Grades 3-8)

Score: 3.4 %

-25.3 pts from 2021-2022 target

NOT MEETING

no data prior year

Meeting Target

Not Meeting Target

American Indian / Alaskan Native

Insufficient Data

Insufficient Data for Score

Improvement

Level

Asian

Insufficient Data for Score

Performance

for Score

Insufficient Data for Score

Black / African American

Insufficient Data for Score

Insufficient Data for Score

Hispanic / Latino

Insufficient Data for Score

Insufficient Data for Score

Multi Racial / Other

Insufficient Data for Score

Insufficient Data for Score

Native Hawaiian / Pacific Islander

Insufficient Data for Score

Insufficient Data for Score

White

Insufficient Data for Score

Insufficient Data for Score

English Learners

Insufficient Data for Score

Insufficient Data for Score

Students with IEPs

Insufficient Data for Score

Insufficient Data for Score

Economically Disadvantaged

Insufficient Data for Score

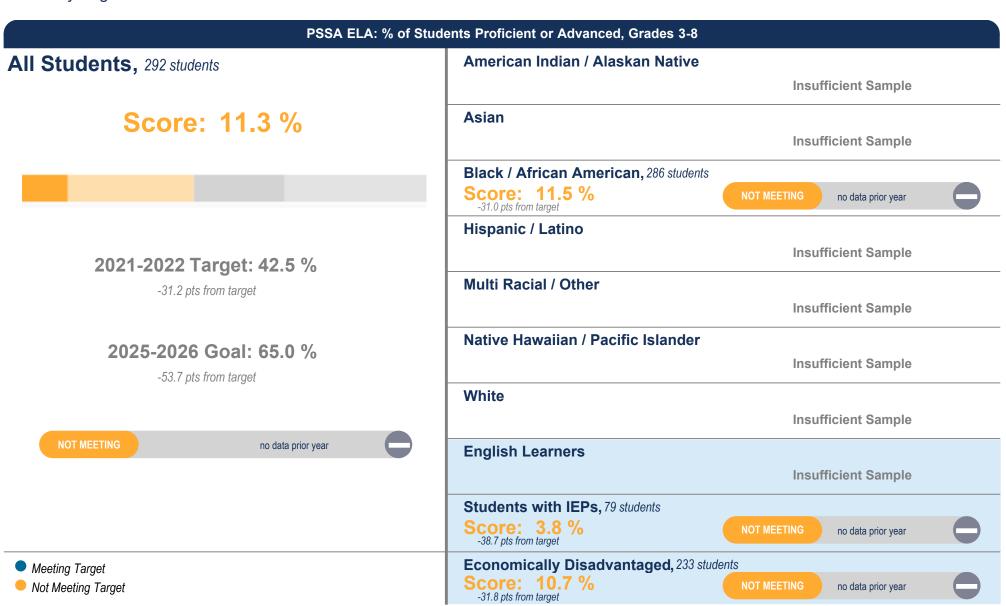
Insufficient Data for Score

Reading/ELA: Every Student Reads On or Above Grade Level

Goal 1 - Reading Grades 3-8

School Code | 3335 School Name | People for People Charter School

Goal 1: The percentage of students in grades 3-8 who are proficient on the state ELA assessment will grow from 35.7% in August 2019 to 65.0% by August 2026

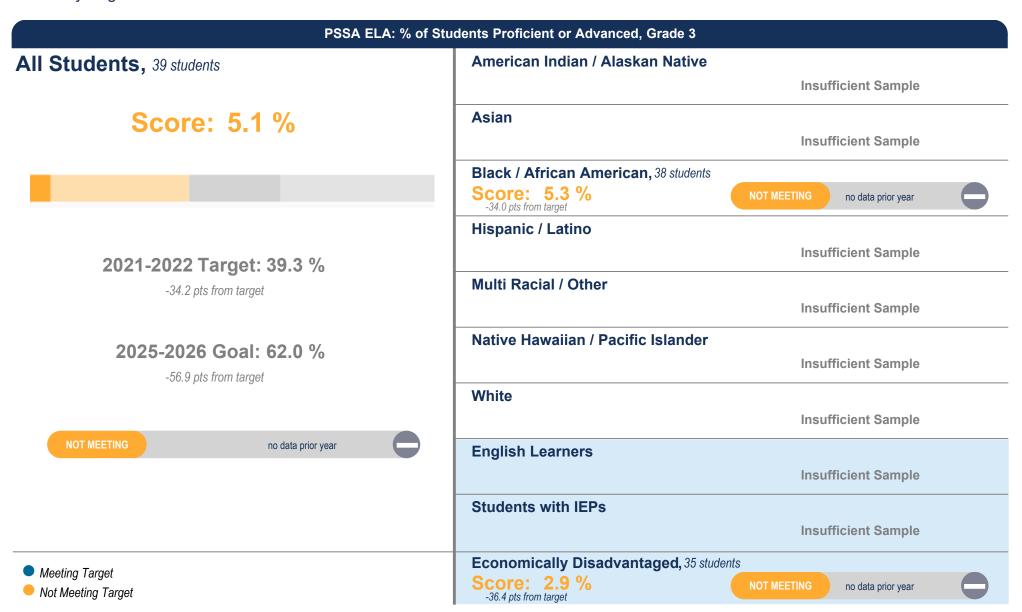


Reading/ELA: Every Student Reads On or Above Grade Level

Goal 2 - Reading Grade 3

School Code | 3335 School Name | People for People Charter School

Goal 2: The percentage of 3rd grade students who are proficient on the state ELA assessment will grow from 32.5% in August 2019 to 62.0% by August 2026

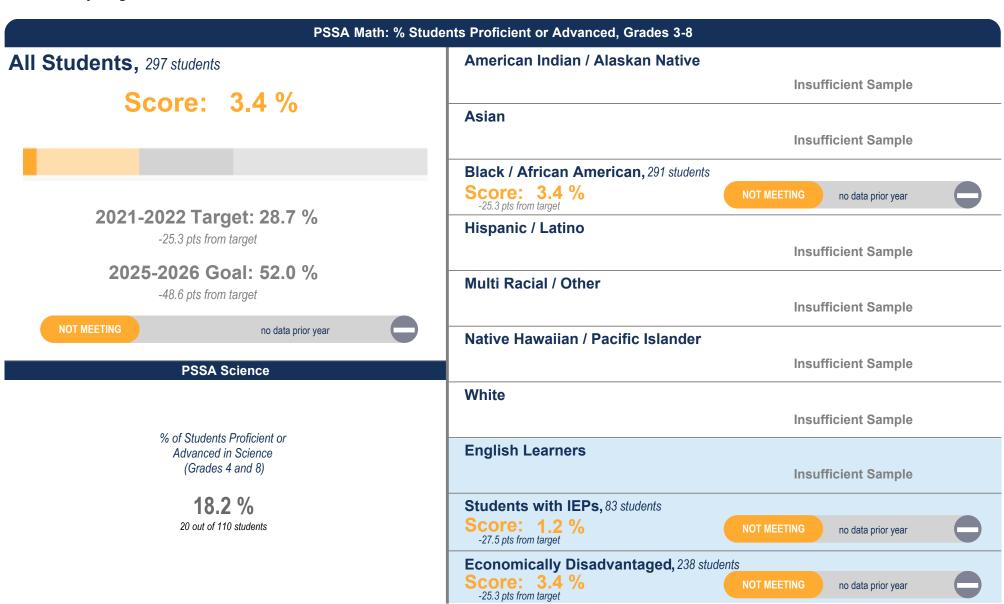


Math & Science: Every Student Performs On or Above Grade Level

Goal 3 - Math Grades 3-8

School Code | 3335 School Name | People for People Charter School

Goal 3: The percentage of students in grades 3-8 who are proficient on the state Math assessment will grow from 21.6% in August 2019 to 52.0% by August 2026



Guardrail 1 - Welcoming and Supportive Schools

School Code | 3335 School Name | People for People Charter School

Guardrail 1: Every school will be a safe, welcoming and healthy place where our students, staff and community want to be and learn each day. This means that our schools will be: 1) environmentally safe and clean; and 2) spaces with inclusive climates that provide students with access to robust social, emotional, and mental health supports.

School Climate Score	School Climate Survey		
Insufficient Sample	Insufficient Sample Insufficient Sample Student Rating Parent Rating Teacher Rating		
School Instruction Score	School Instruction Survey		
Insufficient Sample	Insufficient Sample Insufficient Sample Student Rating Parent Rating Teacher Rating		



Not Meeting Target

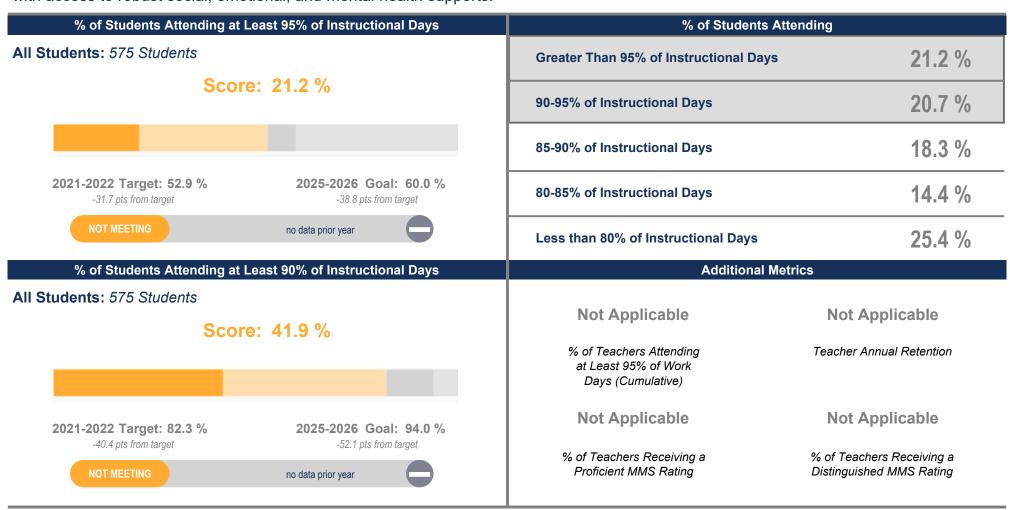


School Has at Least 2 Behavioral/Mental Health Support FTEs per 500 Students

Guardrail 1 - Welcoming and Supportive Schools

School Code | 3335 School Name | People for People Charter School

Guardrail 1: Every school will be a safe, welcoming and healthy place where our students, staff and community want to be and learn each day. This means that our schools will be: 1) environmentally safe and clean; and 2) spaces with inclusive climates that provide students with access to robust social, emotional, and mental health supports.





Not Meeting Target

Guardrail 2 - Enriching and Well-rounded School Experiences

Guardrail 3 - Partnering with Parents / Family Members

School Code | 3335 School Name | People for People Charter School

Guardrail 2: Every student will have a well-rounded education with co-curricular opportunities, including arts and athletics, integrated into the school experience.

Guardrail 3: Every parent and guardian will be welcomed and encouraged to be partners in their child's school community.

% of Students Participating in Visual / Performing Arts	School Relationship Score		
% of Students Participating in Visual / Performing Arts Data Unavailable	Insufficient Sample		
	Additional Metrics		
	Not Applicable		
	School Has a SAC/Parent Advisory Group		
	Not Applicable		
	School Has a SAC/Parent Advisory Group That Meets Regularly		
• Maritim Town	Not Applicable		
Meeting TargetNot Meeting Target	Number of SAC/Parent Advisory Group Meetings		

Guardrail 4 - Addressing Racist Practices

School Code | 3335 School Name | People for People Charter School

Guardrail 4: Our students' potential will not be limited by practices that perpetuate systemic racism and hinder student achievement.

	Suspension Disproportionality			% of Students Receiving Zero Out-of-School Suspensions		
	% of Enrollment (Total Enrollment) (496)		% of Suspensions Given to Each Subgroup	All Students: 575 Students		
All Students						
American Indian / Alaskan Native	0.0 %	(0)	0.0 %	94.6 %		
Asian	0.2 %	(1)	4.7 %			
Black / African American	97.6 %	(484)	95.3 %	2021-2022 Target: 95.0 % -0.4 pts from target		026 Goal: 95.0 % 0.4 pts from target
Hispanic / Latino	1.4 %	(7)	0.0 %	NOT MEETING	no data pri	ior year
Multi Racial / Other	0.2 %	(1)	0.0 %		no data pri	or year
Native Hawaiian / Pacific Islander	0.0 %	(0)	0.0 %	% of Students Qualified to	Attend Criteria-E	Based High School
White	0.6 %	(3)	0.0 %	_ All Students Afri	Black / can American	Hispanic / Latino
English Learners	0.0 %	(0)	0.0 %		Not Applicable	Not Applicable
Students with IEPs	24.4 %	(121)	21.9 %			
Economically Disadvantaged	100.0 %	(496)	100.0 %	Meeting TargetNot Meeting Target		